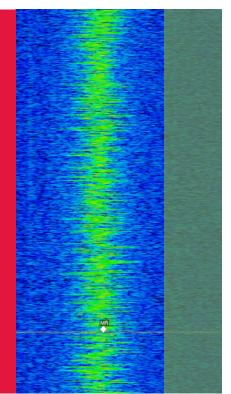
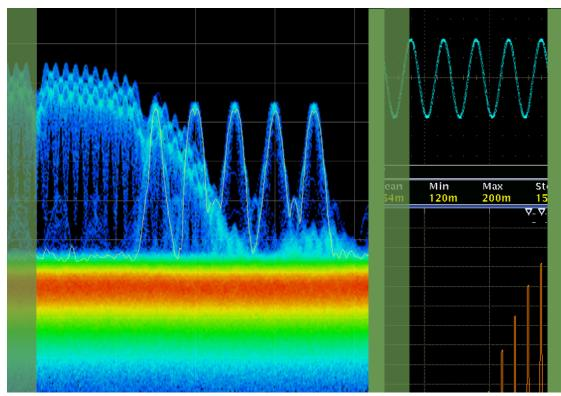
Wireless/RF Test

Selection Guide










Choosing your Wireless/RF Test Solution

See an RF world others can't with affordable real-time performance. This guide gives an overview of the signal analysis capabilities required to overcome the most challenging wireless and RF design challenges with confidence. Spend your time fixing the problem, not looking for it.

If you need a refresher on Real-Time Spectrum



Analysis, download the Fundamentals of Real-Time Spectrum Analysis Primer.

Wireless/RF Test Instrument Types

Spectrum Analyzers: A whole new array of RF measurements is now within your reach.


- Wide capture BW (from 500 MHz to 33 GHz) and analysis capability (SignalVu-PC) at a low price point
- Up to 6 instruments in 1 delivers exceptional value
- Real-time signal analysis at a low price point
- Synchronization of RF with other analog/digital signals to debug problems faster
- Widest capture bandwidth for latest wireless standards like 802.11AC
- High probability of intercept

Signal Generators: Vector signal generation and digital modulation at an affordable cost.

- Inexpensive upgrade to vector signal generation
- Convenient software upgrade for digital modulation
- Arbitrary Waveform Generator options for generating custom and unique signals



Spectrum Analyzers









RF Signal Analysis in your hands Six instruments that shows time correlated analog, digital and RF signals Frequency Range 9 kHz to 6.2 GHz 9 kHz up to 3 GHz Up to 3 GHz Up to 3.75 GHz Up to 165 MHz RF Performance (DANL, Phase Noise, Accuracy) Good Good Good Better Best Spectrum Analyzer Oscilloscope Logic Analyzer Protocol Analyzer Digital Voltmeter/Counter Correlation of RF with other analog/digital signals N/A N/A Yes Oscilloscope Logic Analyzer Protocol Analyzer Digital Voltmeter/Counter N/A N/A Yes N/A N/A Yes Advanced Embedded Design and Debug Interference Hunting/ Interference Hunting/ Commonly Used For		RSA306 USB Spectrum Analyzer	MDO3000 Mixed Domain Oscilloscope	MDO4000B Mixed Domain Oscilloscope	RSA5000B/ RSA6000B
Demod/Capture BW				that shows time- correlated analog,	
RF Performance (DANL, Phase Noise, Accuracy) Good Good Better Best	Frequency Range	9 kHz to 6.2 GHz	9 kHz up to 3 GHz	9 kHz up to 6 GHz	1 Hz up to 26.5 GHz
Integrated Instruments Spectrum Analyzer Oscilloscope Logic Analyzer Function Generator Protocol Analyzer Digital Voltmeter/Counter Correlation of RF with other analog/digital signals N/A N/A N/A N/A Yes N/A Real-time Spectrum Analysis Software Vector Signal Analysis Software SignalVu-PC (Standard) N/A SignalVu-PC (Optional) N/A Form Factor USB Benchtop Basic Embedded Design and Debug Interference Hunting/ Advanced RF Design Interference Hunting/	Demod/Capture BW	40 MHz	Up to 3 GHz	Up to 3.75 GHz	Up to 165 MHz
Integrated Instruments Spectrum Analyzer Spectrum Analyzer Logic Analyzer Function Generator Protocol Analyzer Digital Voltmeter/Counter N/A N/A Yes N/A Real-time Spectrum Analysis SignalVu-PC (Standard) N/A SignalVu-PC (Optional) N/A SignalVu-PC (Optional) N/A SignalVu-PC (Optional) N/A SignalVu-PC (Optional) N/A Advanced RF Design Education Interference Hunting/ Advanced RF Design Interference Hunting/ Advanced RF Design Interference Hunting/ Nescitlander Spectrum Analyzer Oscilloscope Logic Analyzer Protocol Analyzer Pro	RF Performance (DANL, Phase Noise, Accuracy)	Good	Good	Better	Best
Real-time Spectrum Analysis Yes N/A N/A N/A N/A Yes Vector Signal Analysis Software SignalVu-PC (Standard) N/A SignalVu-PC (Optional) N/A Form Factor USB Benchtop Benchtop Benchtop Mainframe Commonly Used For Interference Hunting/ Commonly Used For N/A N/A N/A N/A SignalVu-PC (Optional) N/A Advanced Embedded Design and Debug Interference Hunting/ Convert Pure of Paragraphy Convert Pure of Paragr	Integrated Instruments	Spectrum Analyzer	Oscilloscope Logic Analyzer Function Generator Protocol Analyzer	Oscilloscope Logic Analyzer	Spectrum Analyzer
Vector Signal Analysis Software SignalVu-PC (Standard) N/A SignalVu-PC (Optional) N/A Form Factor USB Benchtop Benchtop Mainframe General purpose RF Design Education Basic Embedded Design and Debug Advanced Embedded Design and Debug Advanced Embedded Design and Debug Advanced Embedded Design and Debug Interference Hunting/		N/A	N/A	Yes	N/A
Form Factor USB Benchtop Benchtop Benchtop Mainframe General purpose RF Design Education Education Interference Hunting/ Commonly Used For Signal ver C (Optional) Advanced Embedded Design and Debug Interference Hunting/ Convert Degree RF Design Interference Hunting/		Yes	N/A	N/A	Yes
General purpose RF Design Education Basic Embedded Design and Debug Commonly Used For Interference Hunting/		SignalVu-PC (Standard)	N/A	SignalVu-PC (Optional)	N/A
Education Basic Embedded Design and Debug Commonly Used For Interference Hunting/ Commonly Used For Interference Hunting/ Convert Design Convert Design and Debug Interference Hunting/	Form Factor	USB	Benchtop	Benchtop	Mainframe
Spectrum Mgmt Field Installation and Maintenance Spectrum Mgmt Education EMI Troubleshooting RADAR/EW	Commonly Used For	Education Interference Hunting/ Spectrum Mgmt Field Installation and	Design and Debug General Purpose RF Design	Design and Debug General Purpose RF Design	Interference Hunting/ Spectrum Mgmt

Signal Generators







	TSG4100A Vector Signal Generator	AWG5000 Arbitrary Waveform Generator	AWG70000 Arbitrary Waveform Generator
	Comprehensive and affordable RF signal generation	High fidelity arbitrary waveform generation at a low cost per channel	Highest speed AWG for generating custom and unique signals
Frequency Range	DC up to 6 GHz	Up to 480 MHz	Up to 20 GHz
Modulation Bandwidth	6 MHz Internal/200 MHz External	Up to 300 MHz	Up to 14 GHz
Switching Speed	8 ms	Less than 2 µs	Less than 20 ps
RF Performance (Phase Noise, Frequency Resolution, Accuracy)	Better	Good	Best
Output Channels	1	Up to 4 analog, up to 28 digital	Up to 2 analog, up to 4 digital
	Basic Analog (AM/FM/PM)	Basic Analog (AM/FM/PM)	Basic Analog (AM/FM/PM)
Modulation Schemes	Basic Vector (ASK/FSK/PSK/ QAM/MSK/CMP)	Basic Vector (ASK/FSK/PSK/ QAM/MSK/CMP)	Basic Vector (ASK/FSK/PSK/ QAM/MSK/CMP)
	Cellular (GSM/EDGE/W-CDMA/ APCO25-P1)	CPM, Analog and OOK Modulation	CPM, Analog and OOK Modulation
Signal Modification Capabilities	Digital Filters (Nyquist, Gaussian, Rectangular)	Digital Filters (Nyquist, Gaussian, Rectangular)	Advanced Embedded Design and Debug General Purpose RF Design EMI Troubleshooting
Form Factor	Benchtop	Mainframe	Mainframe
Commonly Used For	General Purpose RF Design Education RF Production Test Transceiver Test	Advanced Research Electronic Warfare RADAR	Advanced Research Electronic Warfare RADAR



Featured Product: RSA306 USB Spectrum Analyzer

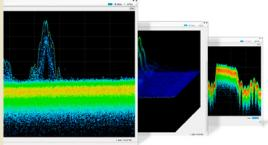
Tektronix^{*} | RSA306



RSA306 Spectrum Analyzer

The new RSA306 spectrum analyzer might be small but it packs a big punch. It's loaded with features you'd expect from spectrum analyzers twice the size and twice the price**, including real-time architecture and patented DPX® technology.

Powerful and Intuitive.



Discover the most difficult, hard-to-find events with the powerful architecture of the RSA306, featuring advanced DPX® technology to capture more data for the most accurate view of your signals.

And thanks to SignalVu® Essentials software, the RSA306 is as powerful as it is intuitive. SignalVu® Essentials delivers unlimited access to advanced measurement and analysis capabilities that you can save, customize or share peers.

Download the Datasheet for all features, including analysis options. 🔎

Unequaled Size. Unlimited Flexibility.

Weighing in a just 1.3 lbs., the RSA306 spectrum analyzer is conveniently sized for easy portability from your bench to the field and back. It's powered by your laptop or tablet giving you ultimate flexibility and convenience.



Resources for You

Become RF experts with resources that provide insight into RF signal analysis, Wi-Fi, and spectrum allocation.

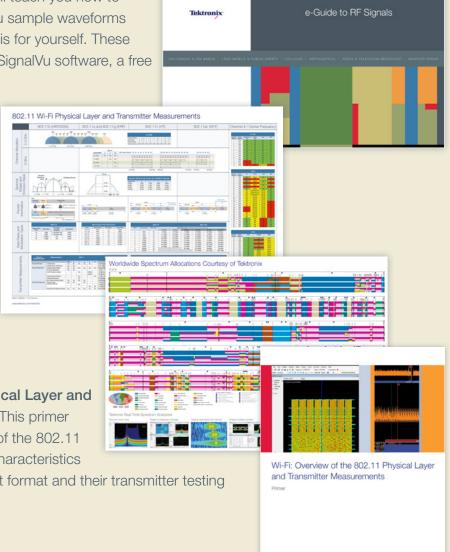
Get our RF Resource Kit, which includes:

e-Guide to RF Signals: This guide will teach you how to identify typical RF signals and give you sample waveforms for you to experience RF signal analysis for yourself. These sample waveforms can be used with SignalVu software, a free download.

Wi-Fi Poster: Get your copy of this new educational standards poster which covers all aspects of 802.11 Wi-fi physical layer and transmitter measurements FREE.

Spectrum Allocations Poster: New for 2014, free wall chart helps you visualize and understand Worldwide spectrum allocation.

Wi-Fi: Overview of the 802.11 Physical Layer and Transmitter Measurements Primer: This primer provides a general overview for each of the 802.11 standards, including their PHY layer characteristics (spectral and modulation), their packet format and their transmitter testing requirements.



Tektronix



The Tektronix Service Advantage

Tektronix offers unequaled expertise, global reach and a customer-centric approach with every service option. From our full suite of Factory-Certified service plans for Tektronix equipment to our Multi-Vendor Service (MVS) calibration, we can ensure optimal performance for your entire inventory of test and measurement instruments.

Tektronix Service Highlights

Tektronix Factory Experts

Access to the engineering expertise that designed and built your products to ensure they are in peak performance. Our support engineers hold an average of 20 years of training and experience.

Comprehensive and Thorough Treatment

Software updates, safety and reliability modifications, and cosmetic enhancements are included if applicable. Products are returned to you in "like-new" condition. The Tektronix network of service centers offers worldwide support.

Efficiency and Convenience

Our team of professionals focus on getting your instruments back to you as soon as possible, minimizing your downtime and increasing your operating efficiency.

Flexible Repair and Calibration Service

Tektronix offers you the choice of a cost effective, flexible service package to meet your specific business needs.

Tektronix Factory-Certified Service Plans

Silver Care	Silver Care Packages	Gold Care
 Choose between a 3 or 5 year extended warranty plan No purchase orders, quotes, or approval delays – one phone call away starts the repair process Covers equipment, parts, labor and transportation Includes applicable software, safety and reliability updates Faster repair time than without coverage (average is 5 days faster) 	 All the benefits of our popular Silver Care Plan in a convenient package the size of a DVD case Each package includes a unique activation code to effortlessly initiate and manage your service coverage online May be purchased any time during the original warranty period 	 Choose between a 3 or 5 year extended warranty plan Loaner product of equal or higher performance shipped within 24 hours Priority access to Global Tektronix Customer Call Center for technical support 30% discount on scheduled Factory-certified calibration Coverage of user-caused EOS and ESD damage Typical downtime of 48 hours or less

Platinum Care

- Custom-tailored plan with a typical downtime of less than 1 hour
- Identically configured spare products dedicated to your facility
- On-site calibration event and repair coverage
- Priority access to technical support, and flexible contract duration and payment terms

. ...

- Choose from multi-year contracts and single event calibrations
- Accredited and traceable calibration
- Adjustments included to restore performance
- Applicable software, safety, and reliability updates
- Calibration records retention

Contact Tektronix:

ASEAN / Australia (65) 6356 3900

Austria* 00800 2255 4835

Balkans, Israel, South Africa and other ISE Countries +41 52 675 3777

Belgium* 00800 2255 4835

Brazil +55 (11) 3759 7627 Canada 1 (800) 833-9200

Central East Europe and the Baltics +41 52 675 3777

Central Europe & Greece +41 52 675 3777

Denmark +45 80 88 1401

Finland +41 52 675 3777

France* 00800 2255 4835

Germany* 00800 2255 4835

Hong Kong 400-820-5835

Ireland* 00800 2255 4835

India +91-80-30792600

Italy* 00800 2255 4835 Japan 0120-441-046

Luxembourg +41 52 675 3777

Macau 400-820-5835

Mongolia 400-820-5835

Mexico, Central/South America & Caribbean 52 (55) 56 04 50 90

Middle East, Asia and North Africa +41 52 675 3777

The Netherlands* 00800 2255 4835

Norway 800 16098

People's Republic of China 400-820-5835

Poland +41 52 675 3777

Portugal 80 08 12370

Puerto Rico 1 (800) 833-9200

Republic of Korea +822-6917-5000

Russia +7 (495) 7484900

Singapore +65 6356-3900

South Africa +27 11 206 8360

Spain* 00800 2255 4835

Sweden* 00800 2255 4835

Switzerland* 00800 2255 4835

Taiwan 886-2-2656-6688

United Kingdom* 00800 2255 4835

USA 1 (800) 833-9200

* If the European phone number above is not accessible, please call +41 52 675 3777

Contact List Updated March 2013

For Further Information

Tektronix maintains a comprehensive, constantly expanding collection of application notes, technical briefs and other resources to help engineers working on the cutting edge of technology. Please visit www.tektronix.com



Copyright © 2015, Tektronix. All rights reserved. Tektronix products are covered by U.S. and foreign patents, issued and pending. Information in this publication supersedes that in all previously published material. Specification and price change privileges reserved. TEKTRONIX and TEK are registered trademarks of Tektronix, Inc. All other trade names referenced are the service marks, trademarks or registered trademarks of their respective companies.

02/15 RL/WWW 46W-60029-0

